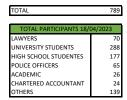
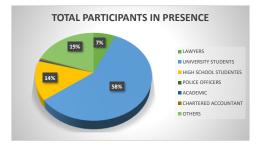
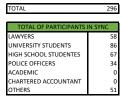
## LESSON 21 - 18/04/2023



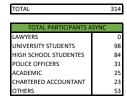


TOTAL	179
TOTAL PARTICIPANTS IN P	RESENCE
LAWYERS	12
UNIVERSITY STUDENTS	104
HIGH SCHOOL STUDENTES	26
POLICE OFFICERS	0
ACADEMIC	1
CHARTERED ACCOUNTANT	1
OTHERS	35





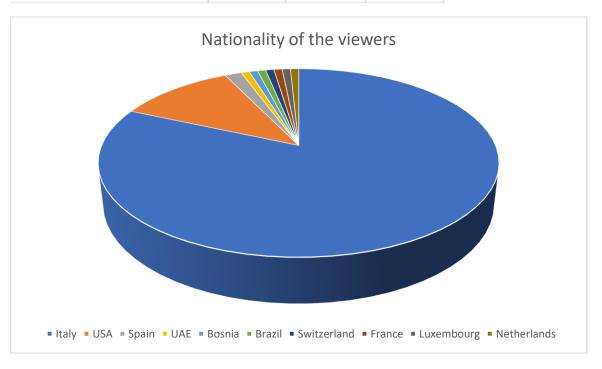






## 18 April – Website

D	Acquisizione		
Paese	Utenti ↓	Nuovi utenti	Sessioni
	122 % del totale: 100,00% (122)	<b>71</b> % del totale: 100,00% (71)	% del totale: 100,00% (147)
1. Italy	<b>102</b> (80,95%)	<b>57</b> (80,28%)	<b>120</b> (81,63%)
2. United States	<b>14</b> (11,11%)	<b>10</b> (14,08%)	<b>17</b> (11,56%)
3. Spain	<b>2</b> (1,59%)	<b>2</b> (2,82%)	<b>2</b> (1,36%)
4. United Arab Emirates	(0,79%)	<b>0</b> (0,00%)	1 (0,68%)
5. Sosnia & Herzegovina	(0,79%)	<b>0</b> (0,00%)	1 (0,68%)
6. S Brazil	(0,79%)	<b>0</b> (0,00%)	<b>1</b> (0,68%)
7. Switzerland	<b>1</b> (0,79%)	<b>0</b> (0,00%)	<b>1</b> (0,68%)
8. France	(0,79%)	<b>1</b> (1,41%)	<b>1</b> (0,68%)
9. Luxembourg	(0,79%)	<b>0</b> (0,00%)	<b>1</b> (0,68%)
10. Netherlands	(0,79%)	<b>1</b> (1,41%)	<b>1</b> (0,68%)



## 18 April – Social Networks

INSTAGRAM			
Reach accounts	Interactions	Total followers	
226 (+62,5%)	21 (+133%)	268 (+0,7%)	

TWITTER			
Impressions	Profile visitors	Engagements	
26	0	1	

LINKEDIN		
Visualizations	Impressions	
119	97	